ANALE ARTICULATING BOOM LIFT

 Battery powered provides quiet, zero-emission and long battery duty cycle. EMG

000000000

3

- Proportional control ensures smooth driving, precise positioning and comfortable operation.
- Self-leveling platform together with hydraulic platform rotation delivers exceptional productivity.
- Intelligent self-diagnostic system for quick troubleshooting.
- Lead-acid battery, lithium battery (A14JE-Li) two options.

LGMG Electric - Articulating Boom Lift

SPECIFICATIONS

| MODELS | A14JE (| A45JE) |
|---|-------------------------|------------|
| Measurements | Metric | Imperial |
| Work Height Max. | 15.8m | 51'10'' |
| Platform Height Max. | 13.8m | 45'3'' |
| Horizontal Outreach | 7.81m | 25'7'' |
| Up and Over Height | 7.26m | 23'10'' |
| Platform Length | 1.83m | 6' |
| Platform Width | 0.76m | 2'6" |
| Stowed Length | 6.66m | 21'10'' |
| Length-Transport (jib tucked) | 5.67m | 18'7'' |
| Stowed Width | 1.8m | 5'11'' |
| © Stowed Height | 1.98m | 6'6'' |
| Height-Transport | 2.54m | 8'4'' |
| Wheelbase | 2.03m | 6'8'' |
| Ground Clearance | 0.24m | 9" |
| PRODUCTIVITY | | |
| Max. Platform Occupancy | 2 | |
| Platform Capacity | 230kg | 510 lbs |
| Turning Radius-Inside | 1.83m | 6' |
| Turning Radius-Outside | 4.1m | 13'5" |
| Turntable Rotation | 355° | 355° |
| Max.Slope | 3°/3° | 3°/3° |
| Max. Drive Speed (Stowed) | 4.8km/h | 3mph |
| Max. Drive Speed (Raised) | 1km/h | 0.62mph |
| Gradeability | 30% | 30% |
| Tire Type | Foam-filled non-marking | |
| Tire Models | 9-14.5 | |
| Ground Pressure, Tyres | 820.8 kPa | 119 psi |
| POWER | | |
| Lead-acid Battery | 48V(8x6V),390Ah,FLA | |
| Lithium Battery (A14JE-Li) | 48V 280Ah | |
| HYDRAULIC SYSTEM | | |
| Hydraulic Oil Capacity | 30L | 7.9gal |
| WEIGHT | | |
| Machine Weight | 7,500kg | 16,535 lbs |
| Please contact LGMG or a local dealer for m | ore details. | |

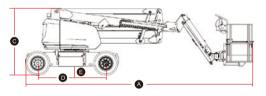
| STANDARD FEATURES | | |
|------------------------------|------------------------------------|--|
| Proportional control | Platform auto-leveling system | |
| Horn/Hour meter | On-board diagnostic system | |
| Tilt alarm with lift cut-out | Rear-wheel drive and break | |
| Emergency stop button | Over tilt protection system | |
| Anti-collision protection | Overload sensing system | |
| Full-height drive | Descent alarm with flashing beacon | |
| Telematics connector | Foam-filled non-marking tires | |
| Platform tool box | | |
| OPTIONAL | | |

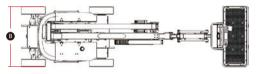
OPTIONA

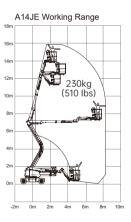
Telematics AC power to platform Biodegradable hydraulic oil

Solid non-marking tires

Solid tires







Please contact LGMG or a local dealer for more details. LGMG reserves the right to change technical data without prior notice. All photos and pictures in this brochure are for promotional purposes only.

LINGONG HEAVY MACHINERY CO., LTD.

Address: No. 2676, Kejia Road, Jinan, Shandong, China Email: sales@lgmg.com.cn Tel: +86 531 6787 9283

LGMG Europe B.V.

Address: Donker Duyvisweg 301, 3316 BL Dordrecht, The Netherlands Email: sales@lgmgeurope.com Tel: +31 850 642 777

LGMG North America Inc.

Address: 4105 Live Oak Drive, Suite 100, The Colony, Texas 75056 United States Email: sales@lgmgna.com Tel: +1 833 288 5464

www.lgmglifts.com

